

# Sree Narayana College Chengannur Alapuzha, Kerala

# Feedback Back Analysis Report

Academic year 2022-2023

# 1 Contents

1	C	ontents	1
1	A	bout the college	3
2	V	ision	3
3	M	fission	4
4	F	eedback system	4
5	F	eedback system Process	5
6	F	eed Back Collection	5
7	St	tudents Feed Back on Syllabus	7
	7.1	Easy of understanding the Syllabus	7
	7.2	Reference Text Availability	8
	7.3	Did Syllabus make interest for you	8
8	S	uggestions and comments from Students	9
9	A	ction Plan 2022-2023	9
1(	)	Action Taken 2022-2023	10
1	1	Parents Feedback 2022-2023	10
	11.1	Overall Quality of the Education in college	10
	11.2	2 Opinion about the Department Staff	11
	11.3	Opinion about Facilities and Lab	11
	11.4	Opinion about the Transportation	12
	11.5	Opinion about Class	12
	11.6	Teacher engaging with real life activities	13
	11.7	Opinion about Cost of Studies	13
	11.8	3 Opinion Activities of PTA	14
Sı	ugges	stions and Comments from Students	.14
A	ction	Plan for 2022-2023	15
12	2	Alumni Feedback 2022-2023	15
	12.1	Do you feel proud to be associated with our college as an Alumni	15
	12.2 over	How do you rate development activities organized by the Department/College/Institute for you rall development?	
	12.3	Are you willing to participate in the alumni activities for the development of the college?	16

12.4	12.4 Is the course structure relevant to progress for higher levels?			
12.5	Is the course design applicable to real life situation?	17		
Suggestions from Alumni				
Action I	Plan for 2022-2023	18		
13 I	Employer Feedback	18		
13.1	How would you evaluate the Professional ethics and Punctuality of the students	18		
13.2	How would you evaluate Presentation Skills of students	19		
13.3	How can be evaluate the work culture adaptability of the student	20		
13.4	What is the level of Participation for Research and Development activities	21		
13.5	How would be useful the students additional skill	21		

#### 1 About the college

SreeNarayana College, Chengannur is a major centre for higher education offering educational opportunities to the rural community. The College is named after the great saint and social reformer SreeNarayanaGurudev. It stands as a monument that reminds us of the great doctrines of the Guru. The basic objective of the institution is to provide education to the marginalized section of the society. The college started functioning in 1981, and is a young growing college offering five under graduate courses and two post graduate courses. The college is situated in a beautiful place 6 kms away from Chengannur.

The college endeavours to mould a community of students committed to the pursuit of truth and moral excellence upholding the high ideals of SreeNarayana Guru, our patron. It was His Holiness Narayana Guru's call to seek "Liberation through Education" which inspired the distinguished citizens of this backward area to start a new college. We aim at building up a humane and socially committed fraternity of young men and women through education.

The motto of the college is "Enlightenment through Education". The college stands for academic excellence as well as development of the skill and character of students based on the Holy Guru's perspectives on humanism, secularism and universal brotherhood.

The Educational Courses offered by the Institute as summarized here. The college is affiliated to the University of Kerala and it offers the following courses:-

SL No	Course
1	BCom
2	B.sc Chemistry
3	Bsc Physics
4	Bsc Maths
5	BA Economics
6	Msc Physics
7	Msc Chemistry
8	MA Economics

#### 2 Vision

Our college, named after the great social reformer Sree Narayana Guru, is a major centre for higher education to the rural community in the vicinity. Gurudev's concept that education is the most potential instrument of socio-economic progress, political development; moral and intellectual awakening inspired the establishment of this institution. Guru's call to seek "Liberation through education" and "Enlightenment through education" is our vision.

#### 3 Mission

The mission of our college is to mold a community of students committed to the pursuit of truth and moral excellence upholding the high ideals of Sree Narayana Guru, our patron. We aim at building up humane and socially committed young men and women through education. The basic objective of the institution is to provide education to the marginalized sections of the society. The college stands for academic excellence as well as development of the skill and character of students based on the Holy Guru's perspectives on humanism, secularism and universal brotherhood.

#### 4 Feedback system

Objective of the comprehensive feedback system mechanism is to achieve quality enhancement. The comprehensive feedback involve collection of feedback form al stake holder, which helps in monitoring academic content processes there by achieving quality substance and progressively quality enhancement. The college has 3 phase of feedback mechanism in placed

- 1. Feedback collection
- 2. Feedback Analysis
- 3. Action taken in Feedback

#### Feedback Collection

The Feedback collection will carry out in different level, the first level in college level feedback mainly college alumni and public suggestion is formally taken through alumni meeting and public suggestion raised in the public integration meeting held in the colleges. Their suggestions in to consideration for the overall development of the institution. The second level of feedback collection in the college department level, mainly academic and teaching. The department assigned tutors will collect the feedback from students about academics. This feedback wills discussed in department staff meeting if it found related to the college council same will be directed to the college council to notify. The third level of feedback collection in student level. General and class wise PTA meeting held regularly to facilitate interaction with parents and provide the form for collect the parents and provide the forum for collect the parent's feedback on the curriculum. In these meetings suggestions were given about the need for inculcation of certain skill and they are enthusiastically implemented. Suggestion and comments given by the parents are also taken in to account for future development

#### Feedback Analysis

The proposals regarding the analysis given by different committees and departments are discussed in council meet of the college a necessary action are taken. The opinion provided by the stakeholders were systematically categorized and grouped for further scrutiny and analysis. Based on the consolidated feedback, the IQAC initiated steps to address the issues raised from the various stakeholder and to sustain practices found beneficial

#### Action taken on feedback

Based on the feedback action taken in the college level

- 1. To improve the quality of academic ,make the details of the syllabus which is understandable to the students
- 2. To arrange the additional discussion for the portion which found required improvement
- 3. Identify the student who have the skill for specific area and support them
- 4. Encouraging students to join government-sponsored initiative like walk with scholar, scholar support program
- 5. Encourage students for inter college competition

#### 5 Feedback system Process



#### 6 Feed Back Collection

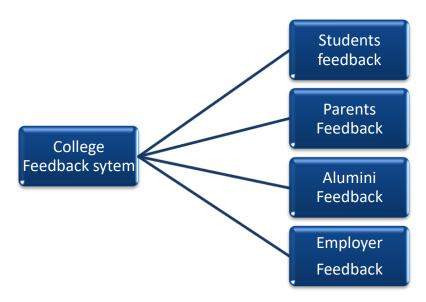
The different feedback form has been place in the Google form format and shared to students, alumni's, The same has been filled and send by responders through same form and response will called in Google data base with time stamp.

#### **Categories of Feedback collection**

1. Student feedback on Faculty

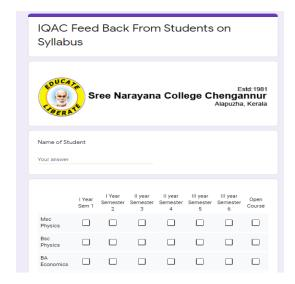
- 2. Students feedback on Syllabus
- 3. Parents feedback on colleges
- 4. Alumni feedback on college
- 5. Employer feedback

Al these four category feedback will collect separately in different Google forms and response will saved in college feedback system



The feedback survey try to capture flowing categories, each year of the students, each UG program, each PG program, and each department level .It also covered the gender based considerations

Screen Picture of feedback form placed for survey

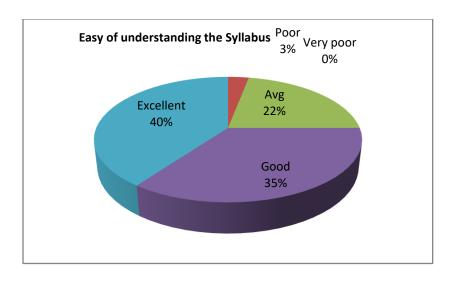


# 7 Students Feed Back on Syllabus

The college is affiliated with Kerala University. It follows the syllabus prescribed by the university. In order to analyze the student responses on syllabus various questions were asked and 79 responses were collected from the students. Each one of them is explained below.

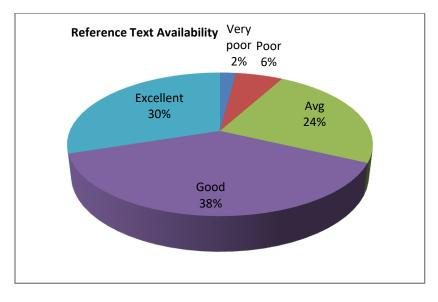
# 7.1 Easy of understanding the Syllabus

The responses of the students about Easy of understanding the Syllabus. It was observed that, 40 % students feel that, Easy of understanding the Syllabus is excellent and 35 % feel good. Also, 22 % students feel that, Easy of understanding the Syllabus is average. Whereas, 3% feel that Easy of understanding the Syllabus is poor.



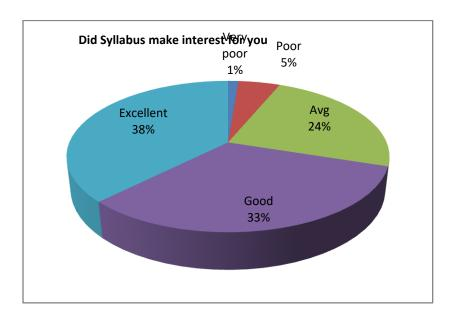
### 7.2 Reference Text Availability

The responses of the students about Reference Text Availability. It was observed that, 30 % students feel that, Reference Text Availability is excellent and 38 % feel good. Also, 24 % students feel that, Reference Text Availability is average. Whereas, 6% feel that Reference Text Availability is poor and 2% feel that very poor.



# 7.3 Did Syllabus make interest for you

The responses of the students about Syllabus make interest for you. It was observed that, 38 % students feel that, Syllabus make interest is excellent and 32 % feel good. Also, 24 % students feel that, Syllabus make interest is average. Whereas, 5% feel that Syllabus make interest for you is poor and 1% feel that very poor.



# 8 Suggestions and comments from Students

- It is different kind of syllabus. It helps to score marks
- Over all excellent
- Increase the availability of reference text and give more practice questions.
- ➤ The syllabus is too lengthy
- > Take much more importance to elective subject also, like other subjects
- > The syllabus is interesting but lack of time between two semesters do not provide an opportunity for intensive study

#### 9 Action Plan 2022-2023

- More reference texts will be made available in College library
- ➢ Giving more importance to Elective Course
- Request Affiliating University to increase the time gap between two semester

#### 10 Action Taken 2022-2023

- > Students concerns were discussed in College council meeting ,CLMC & IQAC meetings and decided to give equal importance to Elective Subjects like other subjects in the curriculum.
- > A request has been sent to the University to increase the time gap between two semesters

#### 11 Parents Feedback 2022-2023

Parents have entrusted the future of their children into our hands and thus they play a vital role in the development and enhancement of the quality of this learning experiences. Feedback from parents allows the institute to evaluate its service provision and thus cater to provide excellent service towards the students. The feedback analysis process has put an increasing emphasis on the need for involvement of parents in the quality assurance of excellent education. Parents involvement requires that they play an active role in participating for the holistic development of their children.

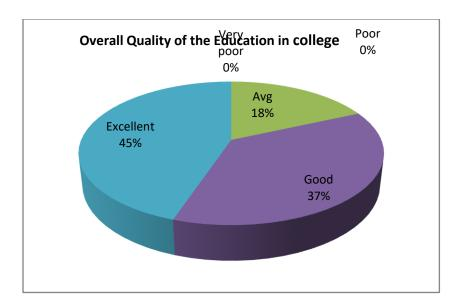
Parent's feedback has three main objectives:

- 1. To provide parents the opportunity to comment on the quality of their ward's learning experience, as required in preparation for and as part of review process.
- 2. To assess the success of academic provision in relation to the expectations of both the parents and the students.
- 3. To provide feedback to the faculties in order to improve delivery and/or content of the curriculum

In order to analyze the Parents responses on syllabus various questions were asked and 51 responses were collected from the students. Each one of them is explained below.

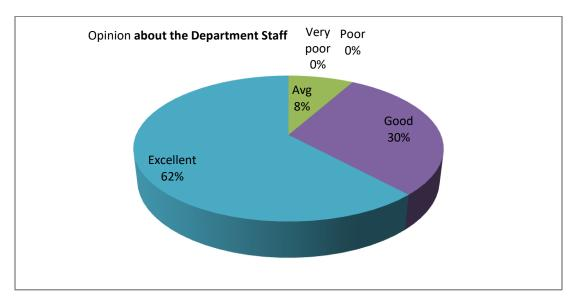
# 11.1 Overall Quality of the Education in college

The responses of the Parents on the Overall Quality of the Education in college. 45% observed that overall quality of the education is excellent. 37% observed it was good and only 18 % observed it as average.



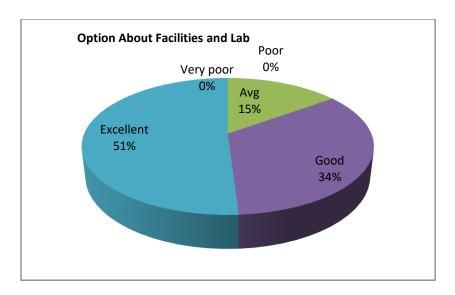
# 11.2 Opinion about the Department Staff

62~% observed it as excellent and 30% observed as good. Only 8% has the observation about department staff as average.



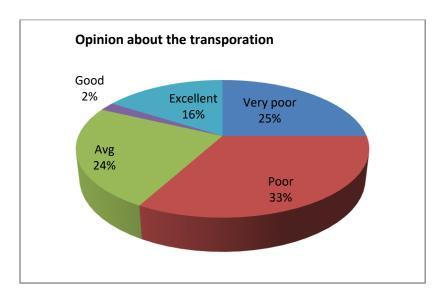
# 11.3 Opinion about Facilities and Lab

The responses of the Parents on Option about Facilities and Lab. 51% observed as good and 34% observed as excellent 15% responded as average.



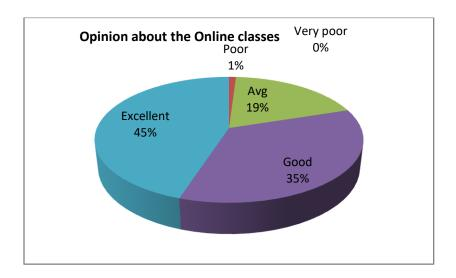
### 11.4 Opinion about the Transportation

The responses of the Parents on Option about Transportation facilities to college. It was observed that, 16 % Parents feel that, Option about Transportation facilities to college is excellent and 2% feel good. Also, 24% parents feel that, Opinion about Transportation facilities to college is average. Whereas, 33% respondents opinion about Transportation facilities to college is poor and 25% says very Poor.



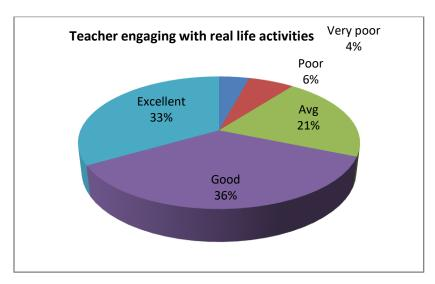
# 11.5 Opinion about Class

The responses of the Parents on option about Class. It was observed that, 45 % Parents feel that, Option Class is excellent and 35 % feel good. Also, 19% Parents feel that, Opinion about Class is average. Whereas, 1% respondents Opinion about Online Class is poor.



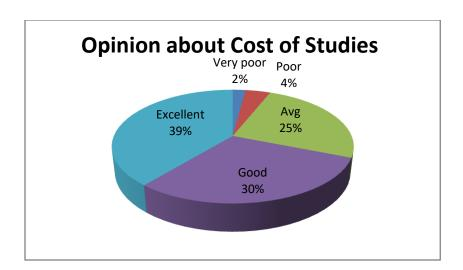
#### 11.6 Teacher engaging with real life activities

The responses of the Parents on Option about Teacher engaging with real life activities. It was observed that, 33 % Parents feel that, Option about Teacher engaging with real life activities is excellent and 36 % feel good. Also, 21% Parents feel that, Option about Teacher engaging with real life activities is average. Whereas, 6% respondents Option about Teacher engaging with real life activities is poor



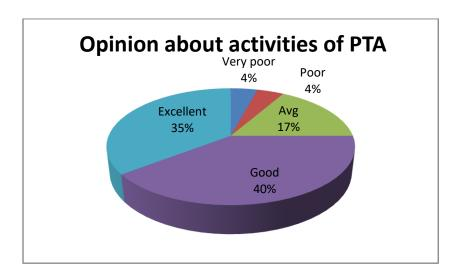
# 11.7 Opinion about Cost of Studies

The responses of the Parents on Option about Cost of Studies. It was observed that, 39 % Parents feel that, Option about Cost of Studies is excellent and 30 % feel good. Also, 25 % Parents feel that, Cost of Studies is average. Whereas, 4% respondents Cost of Studies is poor and 2% feel very poor



# 11.8 Opinion Activities of PTA

The responses of the Parents on Option aboutActivities of PTA. It was observed that, 35 % Parents feel that, Option about Activities of PTA is excellent and 40 % feel good. Also, 17 % Parents feel that, Activities of PTA is average. Whereas, 4% respondents Activities of PTA is poor and 4% feel very poor



# **Suggestions and Comments from Students**

- Improve the transportation facilities to college
- Encourage goal setting teaching
- Syllabus is good
- > Improve infrastructure facilities of the college

#### Action Plan for 2022-2023

Feedback from parents has been collected and discussed in department meetings, staff meetings, PTA meetings, Council meetings etc. Decided to consider the comments from parents and do necessary actions.

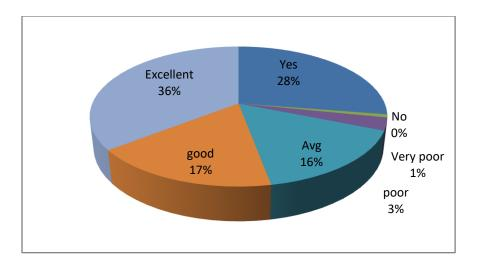
#### 12 Alumni Feedback 2022-2023

Alumni's generate invaluable contributions to the institute by their social and professional networks. Once they enter the work force they make good judgments about the course they did its content, its relevance and its applicability for real life situations on this background we pooled information from the alumni and their feedback.

We are collecting feedback from our Alumni personally. We have designed a special feedback form on curriculum development. We are also collecting feedback from Alumni on Course Content, Teaching Learning Process, Curriculum /Syllabus / Evaluation process, Library/ Sports/others and Administration. It is the tradition of the college to involve alumni in its activities. We believe that alumni feedback is an important source of information for betterment and development of the institution. We started collecting curriculum feedback from Academic Year 2022-23. In order to analyze the alumni feedback on various questions were asked and 46 responses were collected from the students. Each one of them is explained below.

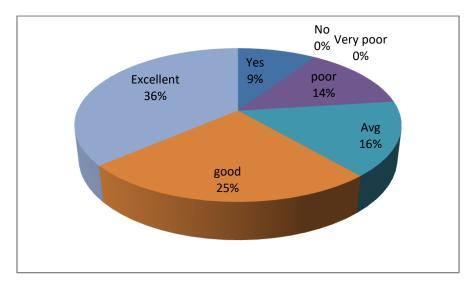
# 12.1 Do you feel proud to be associated with our college as an Alumni

Total number of response received from alumni about thefeel proud to be associated with our college is 46. It was observed that, 49% of Alumni's feel that they proud to be associated with our college as Alumni, 24% and 22% of response said that, they feel excellent and good. Whereas, 4% stating it's feel average, 1% feel that they are not feeling proud to be associated with our college.



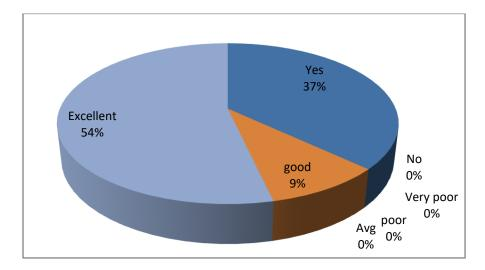
# 12.2 How do you rate development activities organized by the Department/College/Institute for your overall development?

Total 46 number of alumni rated development activities organized by the Department/College/Institute. It was observed that, 40 % of Alumni rated excellent and 28%, rated as good, 17% rated only average. Whereas, 15% rated as Poor



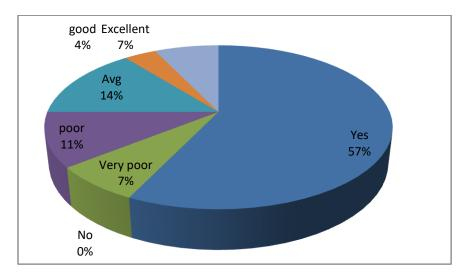
# 12.3 Are you willing to participate in the alumni activities for the development of the college?

Total 46 number of Alumni's responded about willingness alumni activities in the development of the college. It was observed that, 85 %Alumni's willing to participate in the alumni activities for the development of the college. Where 15% of Alumni's responded that they are not willing to the activities on participation of alumni's



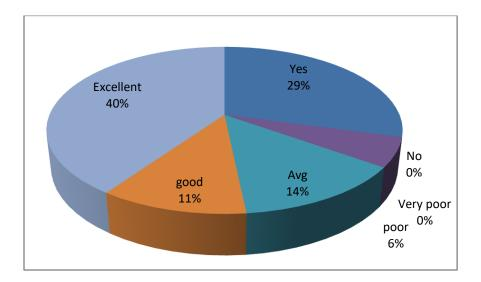
#### 12.4 Is the course structure relevant to progress for higher levels?

Total number of 46 Alumni's responded the question about the course structure relevant to the progress for higher level. It was observed that, 68% responded that course structure were relevant to their progress. Where 14% respond that it influences only average level only, 18% respond that course structure not relevant to progress for higher levels



# 12.5 Is the course design applicable to real life situation?

Total 46 numbers of alumni respond the question about the course design applicable to the real life. It was observed that, 57% respond that the course design applicable to their real life, 16% rated greatly applicable in their real life where 19% said poor applicable and 8% said very poor applicable.



# **Suggestions from Alumni**

- Improve public vehicle availability to College
- > Improve infrastructure of the college
- > Start more PG courses
- Need college Canteen
- College maintenance to be improved

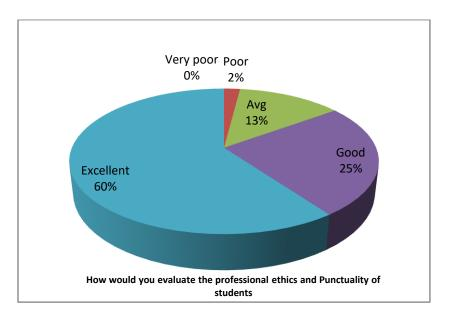
#### Action Plan for 2022-2023

- Decided to request Kerala State Transport Corporation to grand bus services to liaise with college timing
- Decided to request SN Trust to grand Transportation facilities to college
- College canteen construction will be initiated
- Maintenance of Incinerator, Biogas Plant etc to be done

#### 13 Employer Feedback

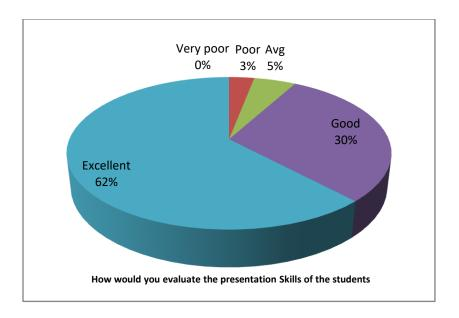
# 13.1 How would you evaluate the Professional ethics and Punctuality of the students

The responses of the employer about professional ethics and punctuality of students was exciting. It was observed that, 60% feel that, professional ethics and punctuality makes interest is excellent and 25 % feel good. Also, 13 % feel that professional ethics and punctuality is average. Whereas, 2% feel that is poor



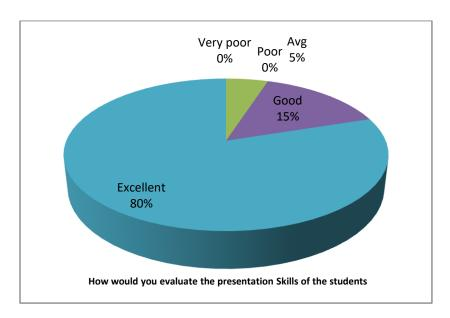
#### 13.2 How would you evaluate Presentation Skills of students

The responses of the employer about presentation skills of the students was exciting. It was observed that, 68% feel that, Presentation skills make interest is excellent and 17 % feel good. Also, 8% feel that professional ethics and Punctuality is average. Whereas, 7% feel that is poor.



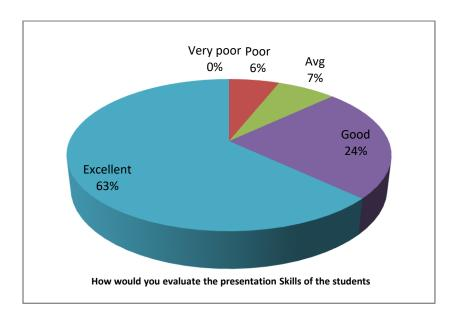
# 13.3 How can be evaluate the work culture adaptability of the student

The responses of the employer about work culture adaptability of the student was exciting. It was observed that, 72% feel the work culture adaptability of the student is excellent and 13 % feel good. Also, 11% feel work culture adaptability of the student is average 4% its very poor.



# 13.4 What is the level of Participation for Research and Development activities

The responses of the employer about the level of participation of students in research and development activities were excellent. It was observed that, 71% feel that it is excellent and 15% feel good. Also, 9 % feel it is average 5% poor



#### 13.5 How would be useful the students additional skill

The responses of the employer about students' additional skills was interesting.67% feel it was excellent. It was observed that, 18% feel that it is excellent and 10% feel good. Also 5% feels its average.

